

EXCELLENT CYCLING ABILITY FOR SOLAR / PHOTOVO



DP-1270

SEALED VRLA MONOBLOC AGM BATTERIES VALVE REGULATED LEAD ACID BATTERY FOR CYCLING APPLICATIONS

12V 70.0AH @ 20 HR RATE to 1.75VPC 12V 77.0AH @ 100 HR RATE to 1.75VPC



SOLAR / PHOTOVOLTAIC WIND GENERATION INVERTER / MOBILITY TELECOMMUNICATION APPLICATIONS

Innovative Features

Thick positive plate design and high Tin alloy~12 years design life @ $20^{\circ}C(68^{\circ}F)$.

UL Recognized component.

Valve regulated lead acid battery (VRLA).

High-Compression Absorbed Glass Mat technology (AGM) for greater than 99% recombination efficiency.

Proprietary Fixed Orifice Plate Pasting technology applying active materials on both sides of the grid for consistent cell-to-cell performance, higher capacity and uniform grid protection.

Operates at a low internal pressure.

Heavy duty insert copper terminals for ease of assembly, reduced maintenance and increased safety.

Advanced lead tin calcium alloy, reduces grid corrosion and promotes long battery life.

Standard: Reinforced ABS (UL 94HB) container and cover. Optional: Flame-retardant reinforced ABS container and cover compliant with U.L.94 V-0 with an Oxygen limiting Index of greater than 28%.

Over-sized, through the partition inter-cell welds provide low resistance connections, with minimal power loss.

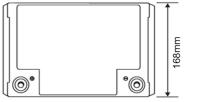
Flame arresting, low pressure safety release venting system for individual cells, recognized per U.L. 924.

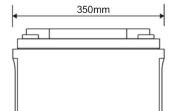
Multicell design for ease of installation and maintenance. Horizontal or vertical operation.

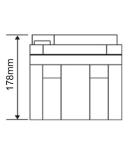
| | 12 VOLTS - 70.0 AMPERE HOUR @ 20 HOUR RATE | | | | | | | | | | | | |
|--------------------------------------|--|-----|-----|-----|-----|-----|------|------|------|------|-------|--|--|
| AH Capacity to 1.75VPC @ 20°C (68°F) | | | | | | | | | | | | | |
| End Point Volts/Cell | 1.5hr | 2hr | 3hr | 4hr | 5hr | 8hr | 10hr | 12hr | 20hr | 24hr | 100hr | | |
| 1.75 | | | | | | | | | | | | | |

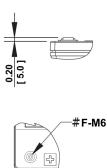
Deep Cycle AGM Range











Length: 350mm Width: 168mm Height: 178mm

| Electrical Specifications | | | | | | | | | | |
|---------------------------|------------------|----------------|-------------|---------------------------|-----------------------|------------------------------|--|--|--|--|
| Cells Per Unit | Voltage Per Unit | Weight | Electrolyte | Maximum Discharge Current | Short Circuit Current | Ohms Imped 60 Hz(Ω) | | | | |
| 6 | 12.84 | 46.2lbs 21.0kg | SG = 1.300 | 445 Amps | 2000 Amps | 0.0060 | | | | |

| Capacity | 70.0 Ah @ 20 hr. rate to 1.75 volts per cell @ 20°C (68°F). 77.0 Ah @ 100 hr. rate to 1.75 volts per cell @ 20°C (68°F). |
|---|---|
| Applicable Operating Temperature Range | -40°C (-40°F) to +70°C (158°F). |
| Ideal Operating Temperature Range | +20°C (+68°F) to +30°C (+86°F). |
| Floating Charging Voltage | 13.5 to 13.8 VDC/unit Average at 25°C (77°F). |
| Recommended Maximum Charging Current Limit | 0.25C20 amperes (17.5 amperes @ 100% depth of discharge) @ 20 hr. rate to 1.75VPC. |
| Equalization and Cycle Service Charging Voltage | 14.1 to 14.4 VDC/unit Average at 25°C (77°F). |
| Maximum AC Ripple (Charger) | 0.5% RMS or 1.5% P-P of float charge voltage recommended for best results. Maximum voltage allowed = 1.4% RMS (4% P-P). Maximum current allowed = 3.50 amperes RMS (C/20) to 1.75VPC. |
| Self Discharge | EverExceed Deep Cycle AGM Range batteries may be stored for up to 12 months at 20°C (68°F) and then a freshening charge is required. For higher temperatures the time interval will be shorter. |
| Accessories | Inter unit connectors racks and cabinet systems are available. |
| Terminal: Inserted | Threaded copper alloy insert terminal. |
| Terminal Hardware Initial Torque: Inserted Terminal | 9 N-m |

| | Constant Power Discharging Ratings - Watts Per Cell @ 20°C (68°F) | | | | | | | | | | | | |
|-------------------------|---|------|------|------|------|------|------|------|------|------|-------|--|--|
| End Point Volts/Cell | 1.5hr | 2hr | 3hr | 4hr | 5hr | 8hr | 10hr | 12hr | 20hr | 24hr | 100hr | | |
| 1.85 | 52.7 | 42.5 | 30.5 | 24.3 | 20.2 | 13.8 | 11.4 | 9.73 | 6.38 | 5.35 | 1.47 | | |
| 1.80 | 56.0 | 44.7 | 32.2 | 25.4 | 21.2 | 14.6 | 12.1 | 10.3 | 6.79 | 5.76 | 1.56 | | |
| 1.75 | 58.3 | 46.0 | 32.8 | 25.9 | 21.5 | 14.7 | 12.3 | 10.4 | 6.92 | 5.84 | 1.58 | | |

| | Constant Current Discharging Ratings - Amperes Per Cell @ 20°C (68°F) | | | | | | | | | | | |
|-------------------------|---|------|------|------|------|------|------|------|------|------|-------|--|
| End Point Volts/Cell | 1.5hr | 2hr | 3hr | 4hr | 5hr | 8hr | 10hr | 12hr | 20hr | 24hr | 100hr | |
| 1.85 | 29.0 | 22.0 | 15.7 | 12.3 | 10.2 | 6.95 | 5.73 | 4.88 | 3.24 | 2.72 | 0.73 | |
| 1.80 | 30.2 | 23.4 | 16.6 | 13.1 | 10.8 | 7.38 | 6.14 | 5.20 | 3.40 | 2.88 | 0.76 | |
| 1.75 | 30.5 | 24.0 | 17.1 | 13.4 | 11.1 | 7.55 | 6.30 | 5.36 | 3.50 | 2.96 | 0.77 | |

Note: Batteries to be mounted with 0.39 in (1.00 cm) spacing minimum and free air ventilation. Specifications subject to change without notification.