



## HIGH PERFORMANCE MR 2-400 Max

VALVE REGULATED LEAD ACID 2V FLAT PASTED PLATE BATTERY



## Innovative Features

- Valve Regulated Lead Acid (V.R.L.A.) design
- Fully tank formed plates
- Never needs addition of water
- Spill-proof and leak-proof
- Proprietary Fixed Orifice Plate Pasting technology applying active materials on both sides of the grid for consistent cell-to-cell performance, higher capacity and uniform grid protection.
- Operates at a low internal pressure
- For use in vertical or horizontal position
- Each cell has a low pressure safety release venting system
- Standard: Reinforced ABS (UL 94HB) container and cover.
- Optional: Flame-retardant reinforced ABS container and cover compliant with U.L.94 V-0 with an Oxygen limiting Index of greater than 28%
- Nano-Carbon enhanced active material to maximize cycle performance and PSoC operation
- Low calcium Lead/Tin alloy plates for efficient gas recombination for long life in both cycling and float applications

## Performance Specifications

Normal Voltage	2V
Capacity	400 Ah @ 10hr to 1.80V per cell @ 20°C (68°F)
Dimension	Length x Width x Height x Total Height: 158 x 181 x 346 x 365 (mm)
Weight	Approx. 23.0 kg (50.6 lbs)
Internal Resistance	Approx. 0.40 mΩ
Short Circuit Current	3220 A
Self Discharge @ 25°C (77°F)	No more than 3% after 30 days storage
Applicable Operating Temperature Range	-40°C~70°C (40°F~158°F )
Ideal Operating Temperature Range	20°C~30°C (68°F~86°F)
Maximum Charge Current	80 A
Charging Voltage @ 25°C (77°F)	Float: 2.23V, Temps coefficient -3 mV/°C Cycle: 2.30V
Contain Materials	ABS
Terminal Type	F-M8
Capacity Affected by Temperature	105% @ 40°C 85% @ 0°C 60% @ -20°C















www.everexceed.com

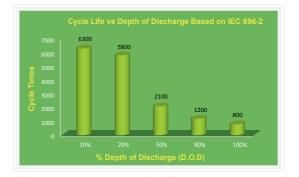
Copyright © EverExceed Corporation. All rights reserved.

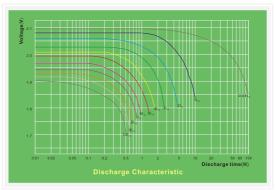


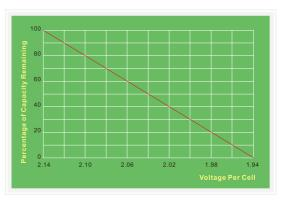
Constant Current Discharge Characteristics - Watts Per Cell @ 20°C (68°F)											
Final VPC	1.5hr	2hr	3hr	4hr	5hr	6hr	8hr	10hr	12hr	20hr	24hr
1.85	314	262	196	153	128	112	90.8	75.2	64.1	52.0	35.1
1.80	331	276	207	162	135	118	95.9	79.4	67.6	55.0	37.1
1.75	341	285	213	167	139	122	99.1	82.1	69.9	57.0	38.4

Constant Power Discharge Characteristics - Amperes Per Cell @ 20°C (68°F)											
Final VPC	1.5hr	2hr	3hr	4hr	5hr	6hr	8hr	10hr	12hr	20hr	24hr
1.85	163	136	101	78.2	64.8	56.6	45.7	37.7	32.0	19.7	17.5
1.80	173	144	107	83.0	68.8	60.0	48.5	40.0	34.0	20.9	18.6
1.75	181	150	111	86.5	71.7	62.6	50.6	42.0	35.4	21.8	19.4











Copyright © EverExceed Corporation. All rights reserved.



