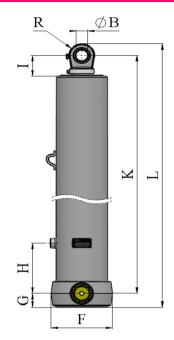
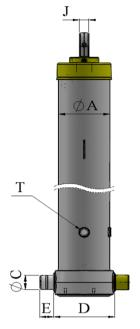
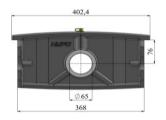


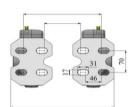
FE-185-5-5100-000-C1280





ACCESSORIES (Optional)





ONTIO TABLE (IIIII)	U	NITS	TABLE ((mm)
---------------------	---	------	---------	------

A : 218 I : 10	U
B : 50 J : 40)
C: 65 K: 128	30
D : 260 L : 140	00
E : 58 M : N/	A
F : 255 N : N/	A
G : 65 R : 55	5
H : 235 T : G:	L"

TECH	SPECIFICATI	ONS
I LCII.	OL FOTH TOWN	. UNS

Max. Pressure	:	190 bar
Cylinder Weight (Kg)	:	285
Total Oil Volume (Lt)	:	93
Closed Lenght (mm)	:	1280
Opened Lenght (mm)	:	6380
Total Stroke (mm)	:	5100
Oil Inlet	:	G 1"
	-	



PULL OUT

When mounting the cylinder, the inner stage is mounted by opening +30 mm.

Stages	1	2	3	4	5	6	7	8	9	10	TOTAL
Stage Diameter (Ø)	185	160	135	115	95						
Stroke (mm)	1020	1020	1020	1020	1020						5100
Max. Thrust (Ton)	51.0	38.2	27.2	19.7	13.5						

BRACKET KBR-02

CHASSIS BRACKET SBR-02



USING INSTRUCTION

This cylinder is used only as a lifting device. This cylinder is designed for longitudinal loads. It should not be used in a horizontal position.

The cylinder should not be used as any supporting structural device. The operating temperature range of the hydraulic oil should be selected between -40°C and +80°C.



CYLINDER INFORMATION

The cylinders are produced in standard RAL 9005 coded black paint and the minimum thickness has been subjected to ISO 9227 natural salt spray test for 480 hours.All stages are 20 $\,\mu m$ hard chromed.The trunnions are made of cast steel or forged steel.Cylinder heads are made of forged steel. All stages are manufactured from seamless cold drawn S35530 quality material.



SAFETY RULES

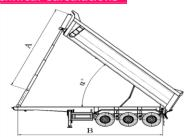
Do not operate above the permissible working pressure and load capacity.Adjust the safety valve only to the permissible working pressure.Pay attention to the characteristics of the hydraulic oil used in the cylinder and use a filter.Do not load over capacity and unbalanced load on the vehicle.

NOTES

REVISIONS

Please contact our Technical Dep. For your other questions

Technical Calculations



$\alpha \circ = \frac{Ax60}{B}$	$F(N) = 10 \times C(cm^2) \times P(b)$	ar)
---------------------------------	--	-----

a°:		Body Angle (°)
A	:	Stroke (mm)
В	:	Pivot Lenght (mm)

F	:	Thrust (Newton)			
С	:	Area (cm²)			
D	•	Pressure (har)			

10 N ≈ 1 Kg

BODY ANGLE (a°)							
a°	40	40 45 50 55 60					
STROKE (A)		5100					
PIVOT L. (B)	7650	6800	6120	5564	5100		